



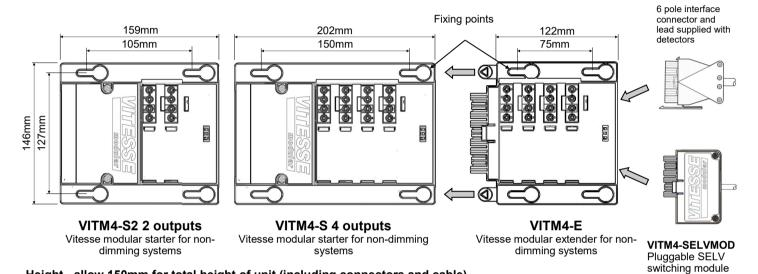
VITM4

Vitesse Modular 4 - Switching Modules


Overview

The Vitesse modular system is a cost effective method of providing power and control for lighting installations in industrial, commercial and retail buildings. The system is designed for ease of installation: mains input is connected using the spacious wiring compartment; control inputs and outputs are pluggable using industry standard connectors. The modular approach allows for between 2 and 16 luminaires to be connected. The VITM4 is for use with non-dimming luminaires. The VITM4-SELVMOD converter provides a cost effective SELV switch input for overcoming the requirements of the IEE 17th edition wiring regulations.

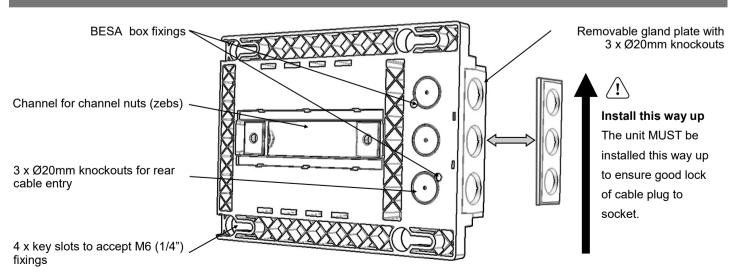
System Components



Height - allow 150mm for total height of unit (including connectors and cable)



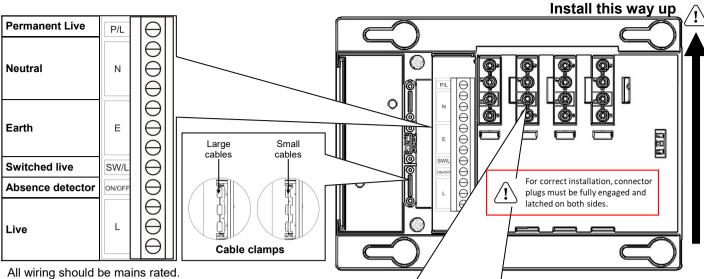
Installation



Warning. This device works at mains voltage. Be sure to take care when working with electricity.

- The box should be fixed on a smooth, flat surface or using drop rod fixings attached to channel nuts.
- Ensure that there is easy access to the wiring compartment and all connectors once the box is in-situ.

Wiring



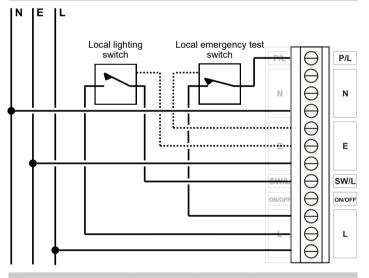
- Remove wiring compartment cover & wire the box using the diagrams below

Permanent live feeds emergency fittings

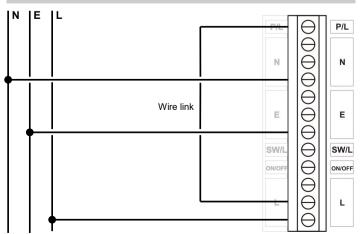
Absence detector connects switches through to detectors Switched live turns the lights on and off

- Use the cable clamps to secure the wiring or use cable glands (not supplied). The clamps can be split, and flipped over to clamp different cable diameters.
- Replace wiring compartment cover.
- Plug in the luminaires ensuring that the connector latches to the
- Install this way up! The unit MUST be installed orientated as per the arrow to ensure good lock of cable plug to socket!

Local lighting switch and local emergency test switch



Emergency test using power interruption



Luminaire connections / Lead colours Permanent Live Black (4 core only)

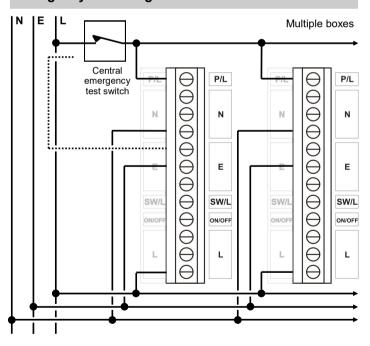


Neutral Blue

Earth Green / Yellow

Switched Live Brown

Emergency test using central switch

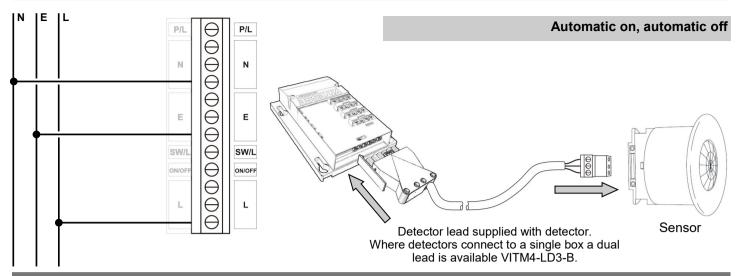


A local lighting switch may still be used when there is a central emergency test switch or when a circuit breaker is used to interrupt the power.

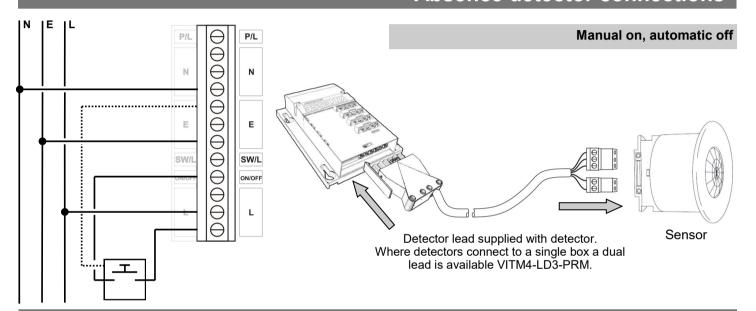


DO NOT WIRE ACROSS **PHASES**

Presence detector connections

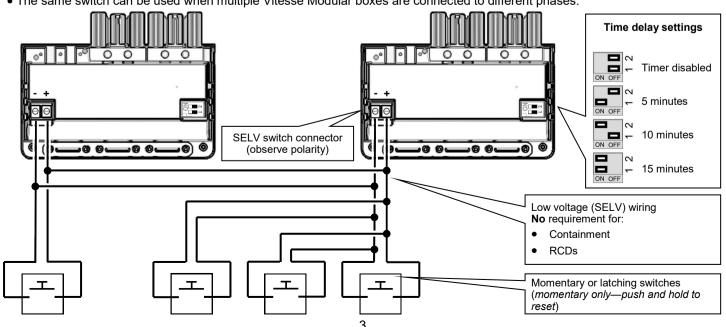


Absence detector connections



VITM4-SELVMOD Switching Module

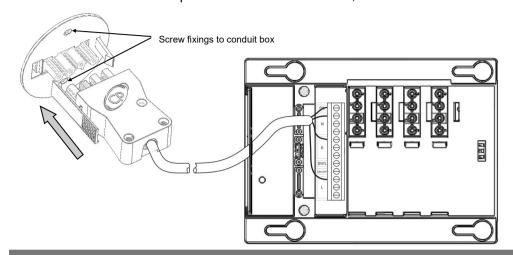
- No mains voltage switch wires routed along walls removes the need for RCD protection under the IEE 17th Edition regulations.
- The VITM4-SELVMOD module allows switches in parallel for 2-way and intermediate switching.
- Optional time delay function.
- The same switch can be used when multiple Vitesse Modular boxes are connected to different phases.



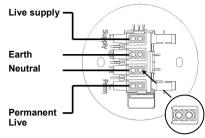
Ceiling rose / conduit box connection

Conduit box to VITM4-S mains wiring

Use a VITM-ROSE when there is a need to take power from a conduit box. Plug the connector into the VITM-ROSE and wire the other end of the lead into the terminals of the VITM4-S. A pre-wired version is available. VITM4-SL1.



VITM-ROSE mains wiring



Each pole has **two** screw terminals. Each terminal accepts 1 x 2.5mm²

VITM-ROSE connector wiring

Live supply
Earth
Neutral
Permanent Live

Part numbers

Modules

VITM4-S
VITM4-S2
VITM4-S2
VITM4-E
VITM4-E
VITM4-SL1
VITM4-SL1
VITM4-SD5

4 pole starter box 2 outputs
4 pole extender box 4 outputs
4 pole extender box with 1m lead
and ceiling rose connector
VITM4-SD5

Pre-wired corridor module + 5m cable

Presence / Absence Detectors

VITM4-EBDSPIR-B
VITM4-EBDSPIR-PRM
VITM4-MWS3A-PRM
VITM4-MWS3A-PRM
Microwave presence/absence detector (adjustable head)

Microwave presence/absence

detector (fixed head)

VITM4-EBMPIR-B Miniature PIR presence detector Miniature PIR premium presence

detector

Dual Detector Leads (LSF)

VITM4-LD3-B 3m basic sensor lead VITM4-LD3-PRM 3m premium sensor lead

Luminaire Leads (LSF)

 VITM4L303100W
 3 core
 3m
 1.0mm² White plug

 VITM4L305100W
 3 core
 5m
 1.0mm² White plug

 VITM4L403100R
 4 core
 3m
 1.0mm² Red plug

 VITM4L405100R
 4 core
 5m
 1.0mm² Red plug

Other leads available to order.

Accessories

VITM4-MWS6-PRM

VITM4-SELVMOD SELV switching module VITM-ROSE Ceiling rose module

Connectors

VITM4-LPW 4 pole luminaire plug white VITM4-LPR 4 pole luminaire plug red

Ratings

Voltage 230VAC +/- 10%

Frequency 50Hz

Terminal capacity 4mm² in wiring compartment

Temperature 0°C to 35°C

Power Rating of system 16A. Rating of each output 10A

Compliance EMC-2014/30/EU

LVD-2014/35/EU

For further compliance information visit www.cpelectronics.co.uk/compliance

IMPORTANT NOTICE!

This device should be installed by a qualified electrician in accordance with the latest edition of the IEE wiring regulations.





UK Patent no. GB2463063 EU patent pending EU registered design no. 001587544-0001, 001587544-0002



C.P. Electronics Ltd Brent Crescent London NW10 7XR

NW10 7XR United Kingdom

Tel: + 44 (0) 333 900 0671 Fax: + 44 (0) 333 900 0674 www.cpelectronics.co.uk enquiry@cpelectronics.co.uk