



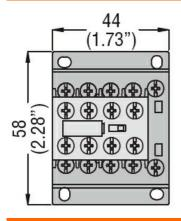
Draduat designation				Auvilian, contact
Product designation				Auxiliary contact
Product type designat				11BGX10
Contact characteristic	S		N I	0
Number of poles			Nr.	2
Rated insulation voltage Ui IEC/EN			V	690
Rated impulse withstand voltage Uimp			kV	6
IEC Conventional free air thermal current Ith			Α	10
Tightening torque for terminals			N. 1	0.0
		min	Nm	0.8
		max	Nm	1
		min	lbin	9
		max	lbin	9
Tightening torque for o	coil terminal	_		
		min	lbin	9
		max	lbin	9
Max number of wires simultaneously connectable			Nr.	2
Conductor section				
	AWG/Kcmil			
		max		12
	Flexible w/o lug conductor section			
		min	mm²	0.75
		max	mm²	2.5
	Flexible c/w lug conductor section			
		min	mm²	0.75
		max	mm²	2.5
	Flexible with insulated spade lug conductor section			_
		min	mm²	0.75
		max	mm²	2.5
Mechanical features				
Operating position				
		normal		On vertical plane
		allowable		Any
Fiving				Front centre
Fixing				mounting
Weight			g	21
Terminals screw				Screw
Conductor section				_
	AWG/kcmil conductor section			
		max		12
	IEC			
		max	mm²	1 or 2 x 2.5
Auxiliary contact chara	acteristics			
Type of contact				1NO+1NC
Thermal current Ith			Α	10
IEC/EN 60947-5-1 de	signation			A600 - Q600
	•			

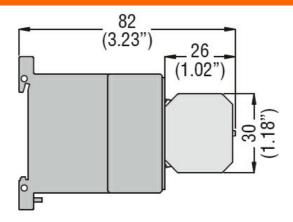


ENERGY AND AUTOMATION

Operating current AC	C15			
		230V	Α	3
		400V	Α	1.9
		500V	Α	1.4
Operating current Do	C13			
		24V	Α	3
		48V	Α	1.5
		60V	Α	1.2
		110V	Α	0.6
		125V	Α	0.55
		220V	Α	0.27
		600V	Α	0.1
Electrical characteris	stics			
Conductivity				5V 10 mA
UL/CSA and IEC/EN	l 60947-5-1 designation			A600 Q600
Operating current AC	C15			
		120V	Α	6
		240V	Α	3
		480V	Α	1.5
		600V	Α	1.2
Operating current Do	C13			
		12V	Α	10
		250V	Α	0.27
		440V	Α	0.15
		500V	Α	0.13
Ambient conditions				
Temperature				
	Operating temperature			
	, ,	min	°C	-50
		max	°C	+70
	Storage temperature			
	•	min	°C	-60
		max	°C	+80
Max altitude			m	3000
Dimoneione				

Dimensions

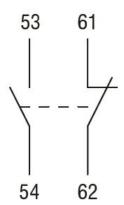




Wiring diagrams



ENERGY AND AUTOMATION



Certifications and compliance

Compliance

CSA C22.2 n° 60947-1

CSA C22.2 n° 60947-5-1

IEC/EN 60947-1

IEC/EN 60947-5-1

UL 60947-1

UL 60947-5-1

Certificates

CCC

cULus

EAC

ETIM classification

ETIM 8.0

EC000041 -Auxiliary contact block