



55-65 Castleham Road, St Leonards on Sea East Sussex, TN38 9NU

Customer Services: +44 (0) 1424 856600

T: +44 (0) 1424 856655

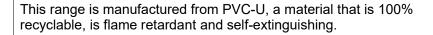
E: sales@marshall-tufflex.com www.marshall-tufflex.com

## Flush Mounted Dry Lining Boxes Product Data Sheet

Product Range	MDLB (See sheet 2 for more detail)	Image for reference only
Description	Flush mounted Dry Lining Box for use within stud walls.	
Key Features	Wide securing outer flange.  To suit board thickness from 1mm to 26mm  Swivel snap out clamps  Multiple Entry points  Available with intumescent fire barrier pads	
Dimensions	See sheet 2	
Material(s)	PVCu with Brass Inserts	
Compliance / Standards(s)	CE & UKCA Marked Low Voltage Directive 2014/35/EU The Electrical Equipment (Safety) Regulations 2016 BS 7671:2018 BS 5733:2010+A1:2014 BS 476-22:1987 when fitted with intumescent fire barrier pads	
Packaging	Recyclable	

## Sustainability

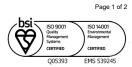
We work hard to ensure our products meet the highest standards and are totally committed to the environment and maximising our usage of recycled material within our manufacturing process.







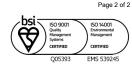




Stock Code	Single / Twin Gang	Depth (mm)	Adjustment (mm)
MDLB3WH	Single	34	1-9
MDLB1WH	Single	34	6-14
MDLB7WH	Single	34	18-25
MDLB4WH	Twin	34	1-9
MDLB2WH	Twin	34	6-14
MDLB8WH	Twin	34	18-25
MDLB22WH	Dual Single	34	6-14
MDLB13WH	Single	25	1-9
MDLB14WH	Twin	25	1-9
MDLB29WH	Single	46	9-26
MDLB30WH	Twin	46	9-26

**()**eama





DOC03533 Issue 3