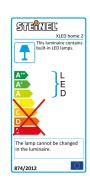
XLED home 2

V2 black EAN 4007841 033071





























Function description

Top seller. Now even better. XLED home 2 sensor-switched outdoor floodlight for even more safety and security. Fully swivelling LED panel in classy stainless-steel look. For the most exacting of demands on design and maximum lighting convenience. 1484 lm at a power consumption of only 14 W. Swivelling precision IR sensor (horizontally: 180°, vertically: 90°). 180° angle of coverage, 10 m reach, 3000 K. High thermal conductivity magnesium composite cooling system (HCMC).

Technical specifications

| Dimensions (L x W x H) | 161 x 180 x 218 mm |
|---|--|
| Mains power supply | 220 – 240 V / 50 – 60 Hz |
| Mounting height max. | 4,00 m |
| Sensor Technology | passive infrared |
| Output | 14 W |
| Interconnection | Yes |
| Type of interconnection | Sensor/slave |
| Interconnection, number | maximum of 10 floodlights |
| Luminous flux | 1484 lm |
| Colour temperature | 3000 K |
| Colour variation LED | SDCM3 |
| Colour Rendering Index CRI | 80-89 |
| With lamp | Yes, STEINEL LED system |
| Lamp | LED cannot be replaced |
| LED life expectancy (max. °C) | 50000 h |
| Drop in luminous flux in accordance with LM80 | L70B10 |
| LED cooling system | HCMC (High Conductive Magnesium Composite) |
| With motion detector | Yes |
| Detection angle | 180 ° |

| Sneak-by guard | Yes |
|---|-------------------------------------|
| Capability of masking out individual segments | Yes |
| Reach, radial | $r = 5 \text{ m } (39 \text{ m}^2)$ |
| Reach, tangential | r = 10 m (157 m ²) |
| Photo-cell controller | Yes |
| Twilight setting | 2 – 2000 lx |
| Time setting | 8 s - 35 Min. |
| Basic light level function | No |
| Soft light start | No |
| Impact resistance | IK03 |
| IP-rating | IP44 |
| Protection class | II |
| Ambient temperature | -20 – 40 °C |
| Housing material | НСМС |
| Cover material | Plastic, opal |
| Manufacturer's Warranty | 5 years |
| PU1, net weight | 0,565 kg |
| Version | black |
| PU1, EAN | 4007841033071 |

Sensor-switched LED floodlight

XLED home 2

V2 black EAN 4007841 033071

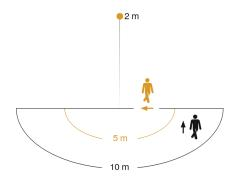


Accessories

EAN 4007841 055875

Corner wall mount XLED home 2

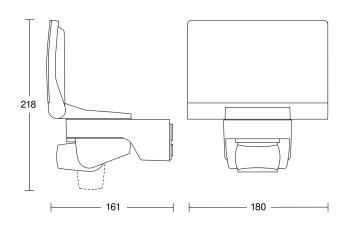
Detection Zone



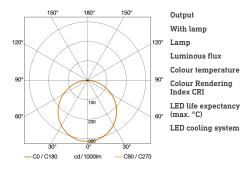
Mögliche Montagehöhe: 1,80 m – 4,00 m

Orange: radial
Schwarz: tangential

Dimension Drawing



Light Distribution Curve



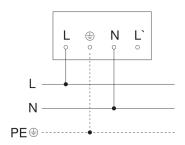
14 W

Yes, STEINEL LED system LED cannot be replaced 1484 lm 3000 K 80-89

50000 h

HCMC (High Conductive Magnesium Composite)

Master circuit diagram



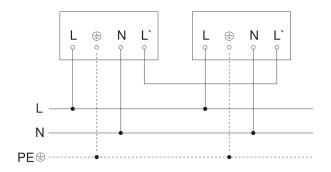
Sensor-switched LED floodlight

XLED home 2

V2 black EAN 4007841 033071



Master/master interconnection circuit diagram



Master/slave interconnection circuit diagram

